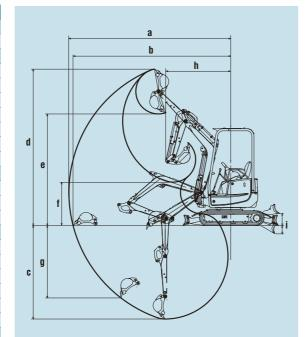
SPECIFICATIONS

GENERAL			
MODEL		SK17SR	
Туре		SK17SR-5	
PERFORMANCE			
Bucket Capacity	m³	0.05	
Travel Speed (high/lo	ow) km/h	4.3/2.1	
Swing Speed	min-1{rpm}	9.5	
Gradeability	%(degree)	47 (30)	
Traction Force	kN	18.3	
Bucket Digging Force	e kN	15.2	
Arm Crowding Force kN		8.5	
WEIGHT			
Machine Mass	kg	1,665	
Ground Pressure	kPa	28.6	
Shoe Type		Rubber	
ENGINE			
Model		Yanmar 3TNV70-XBV	
Туре		Water cooled, 4-cycle, 3-cylinder	
Power Output NET (ISO 9249) kW/min ⁻¹ (rpm)		10.1/2,200	
Max. Torque NET (ISO 9249) N·m/min ⁻¹ (rpm)		49.9/1,600	
Displacement	L	0.854	
Fuel Tank L		20	
HYDRAULIC SYSTEM			
Pump		Two variable displacement pumps + one gear pump	
Max. Discharge Flow L/min		2 x 17.6, 13.2	
Relief Valve Setting MPa		2 x 20.6, 16.7	
Hydraulic Oil Tank (system)		16.5 (26)	
DOZER BLADE			
Width x Height mm		950/1,280 x 235	
Working Ranges (height/depth) mm		260/205	
SIDE DIGGING MECHANISM			
Туре		Boom swing	
Offset Angle	To the left degree	42	
	To the right degree	65	

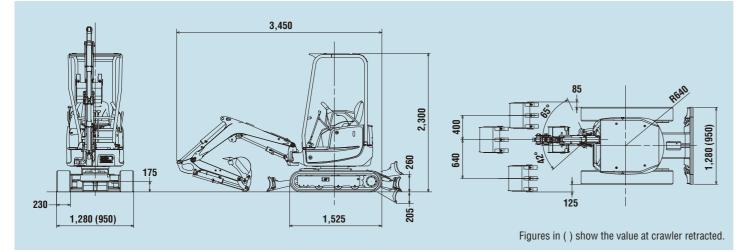
WORKING RANGES



	Unit: mm
MODEL	SK17SR
a- Max. digging reach	3,810
b- Max. digging reach at ground level	3,710
c- Max. digging depth	2,200
d- Max. digging height	3,690
e- Max. dumping clearance	2,630
f- Min. dumping clearance	1,025
g- Max. vertical wall digging depth	1,850
h- Min. swing radius (at boom swing)	1,535 (1,380)
i- Dozer hlade (height/denth)	260/205

Unit: mm

GENERAL DIMENSIONS



Note: This catalog may contain attachments and optional equipment that are not available in your area. And it may contain photographs of machines with specifications that differ from those of machines sold in your areas. Please consult your nearest KOBELCO distributor for those items you require. Due to our policy of continuous product improvements all designs and specifications are subject to change without advance notice. Copyright by **KOBELCO CONSTRUCTION MACHINERY CO., LTD.** No part of this catalog may be reproduced in any manner without notice.

KOBELCO CONSTRUCTION MACHINERY CO., LTD.

17-1, Higashigotanda 2-chome, Shinagawa-ku, Tokyo 141-8626 JAPAN Tel: +81 (0) 3-5789-2146 Fax: +81 (0) 3-5789-2135 www.kobelco-kenki.co.jp/english_index.html

Inquiries To:



Compact, Tough Performer

Mini excavators are widely used on sites where space is restricted, such as in residential areas and industrial premises. Users want big power in a small machine, stability in operation, and rugged construction and durability to reduce downtime. The SK17SR combines a compact design with wide digging reach for efficient performance, excellent maneuverability, and tough durability to ensure an extended working life.

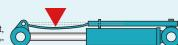
RELIABILITY

Reliable Construction


SK17SR has the durability needed in a machine that works in tight spaces.

Spring Steel Cylinder Rod Guard

The spring steel cylinder rod guard is standard for the bucket, boom and arm cylinder. The use of spring steel not only protects the cylinder rod, but gives resiliency to the guard itself.













Underside Protector The frame corners are reinforced with thick casting iron.



Work Light

Work light is mounted under the



Dozer

Dozer cylinder rod guard protects



Blade Cutting Edge

Backfill dozer blade has



Compact yet Big Performance

Short Tail Swing

The Combination of side-ditch digging function and zero tail radius makes it easy to dig next to walls with a compact operating footprint.



Retractable Crawlers

Crawlers can be easily extended and retracted by operating a simple lever.





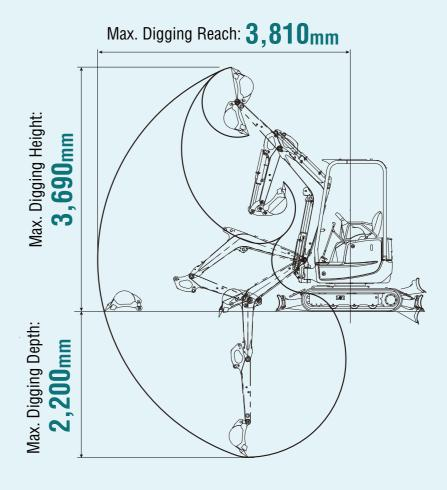


are strong and durable, as well as self

cleaning.

Wide Working Range

The SK17SR has plenty of working ranges, including top-class max. digging reach and max. digging depth.



Reliable Swing Power, Faster Working Speeds

Boosted swing power and a top-class swing speed deliver shorter cycle times.

Swing Speed: **9.5**min⁻¹

Powerful Digging

For more efficient work performance.

Max. Arm Crowding Force: 8.5kN

Max. Bucket Digging Force: 15.2kN

Easy Extended/Retracted Blade

Dozer blade with pin-type hinge can be easily extended/retracted.





Comfortable Work Environment

Broader floor space gives operators plenty of foot room. Wide operational space is provided with more room between the left and right control consoles.

Walk-trough

A clear left-to-right walk-through offers greater convenience for the operator.



Storage Compartment for Manuals

A handy compartment in the seat-back holds manuals and other documents.



Wrist Rest



Wrist rests fitted on the each control lever box ensure fatiguefree operation.

Travel Pedal



The travel pedal simplifies simultaneous operations while the machine travel-



Easy Access to Control Panel and Levers










Operator Safety

Reliable Canopy Structure

The four-support canopy meets ROPS and FOPS standards for greater operator safety.



Safety Lever Lock



Safety lever lock permits enter and exit only when the levers are disengaged to prevent accidental operation.



Travel Alarm

Travel Alarm is equipped as standard.

MAINTENANCE

Easy Maintenance

Easier maintenance, with a fully-opening engine hood and equipment that requires the most frequent checks positioned to be readily visible.

Easy Access to Component (Left)



Easy Access to Engine Compartment (Rear)







LIFTING CAPACITIES



A: Reach from swing centerline to arm top B: Arm top height above/below ground C: Lifting capacities in kilograms Shoe: Rubber shoe Dozer blade: Up Relief valve setting: 20.6 MPa

— *420 *370 1.5 m 1.0 m 410 435 285 415 185 0.5 m 390 280 -0.5 m 210 -1.0 m

- 1. Do not attempt to lift or hold any load that is greater than these lift capacities at their specified lift point radius and heights. Weight of all accessories must be deducted from the above lift capacities.
- 2. Lift capacities are based on machine standing on level, firm, and uniform ground. User must make allowance for job conditions such as soft or uneven ground, out of level conditions, side loads, sudden stopping of loads,
- A. Arm top defined as lift point.

 4. The above lifting capacities are in compliance with ISO 10567. They do not exceed 87% of hydraulic lifting capacity or 75% of tipping load. Lifting capacities marked with an asterisk (*) are limited by hydraulic capacity rather than tipping load.

 5. Operator should be fully acquainted with the Operator's and Maintenance Instructions before operating this machine. Rules for safe operation of equipment should be adhered to at all times.

 6. Lift capacities apply to only machine as originally manufactured and normally equipped by KOBELCO CONSTRUCTION MACHINERY CO., LTD.

Courtesy of Machine. Market